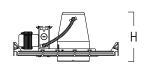
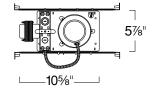




Standard Housing w/ Shower Deco Glass (Frosted Ring)

LH1499 SERIES - 4" LOW VOLTAGE RECESSED LIGHTING





TYPE

CATALOG#

Model No.	Housing Height "H"
LH1499A	5-1/2"
LH1499A-75	6-3/8"

J ø 4" ∟



FEATURE:





SPECIFICATION

Ceiling cut-out: 4 1/2"

Application: General purpose recessed downlight housing for low to medium height ceilings for residential and light commercial applications. A variety of trims, compatible styles and finishes are available to achieve the desired décor and illumination.

Housing: Pre-wired housing adjusts up to a $1\ 1/4''$ ceiling thickness. Integral thermal protector to guard against improper lamping and installation. Trim is secured with torsion wing springs.

Mounting: Housing suitable for new construction installations only, supplied with (2) 24" adjustable hanger bars with 90 degrees repositioning ability. Hanger bars equipped with nail-less install 3/4" serrated barbed studs and with captive nails, for faster and easier secure mounting in wood joists. Set-screws lock into position and prevent shifting after installation. Earthquake structural cable compatible for drop panel ceiling or any other mounting that requires direct support from structural ceilings.

Transformer: High quality insulated transformer installed adjacent to Junction Box, bottom and top accessible. Thermally protected rated for 90° C. Available in magnetic or "noise-

Socket: 2-pin porcelain socket with aluminum heat sink plate. Lamp clips to trim to ensure proper and consistent positioning.

Junction Box :16 gauge pre-wired galvanized steel Junction Box, 32 cubic-inch for a maximum of (8) #12 AWG wires. Furnished with (7) 3/4" and (4) Romex knock-outs. Strain clamps to install or remove covers for easy access and ground wire. Equipped with safety standard fitting for flex-conduit.

Insulation Contact: Non-IC rated housing must be kept 3" from insulation.

Airflow: Airtight option is designed to restrict air flow from room into plenums in compliance to the WSEC - Washington State Energy Code, (Less than 2.0 CFM -Cubic Feet per Minute). Complies to Title24 air flow requirements (Air-tight).

Safety Labels: UL/CUL listed for through-branch wiring (8) No.12 AWG 90° C and suitable for damp locations. NYC approved: Calendar #41937.

Label: UL Listed, cETL Listed

Application: Excellent choice to illuminate a shower or bath. With its small aperture and halogen light source, these trims produce a strong vibrant light that fully illuminates the shower and bath areas without drawing attention to the source. These trims are also available with a clear reflector when greater illumination is desired without increasing the lamp wattage.

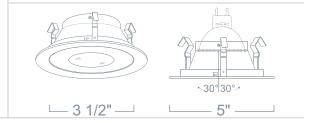
Gasket: Supplied with gasket to prevent light leakage and unsightly heat streaks on ceiling surface.

Lens Inclusion: Clear glass protective safety lens included in packaging

Mounting: Steel pressure springs mounted on trim to ensure positive retention inside housing.

Accessories: Takes (1) 2" Media.

Label: UL Listed, cETL Listed



STANDARD HOUSING LH1499 12V Out 75W Max

RATING	WATTAGE	VOLTAGE
LH1499A :Airtight	E :50W Electronic	Blank :120V/12V
	Blank :50W Magnetic	- 27 :277V/12V
	- 75 :75W	

^{*} Available with 120V/277V Magnetic Option, consult factory.

SHOWER DECO GLASS (FROSTED RING) LR1424 12V 75W Max MR16

REFLECTOR F	INISH	RING FINISH		RATING
LR1424 :Cle	ear PV	White (Plastic)	Blank	:Damp Location
LR1424W :WI	hite W	:White	-WL	:Wet Location
	В	:Black		
	C	:Chrome		
	G	:Gold		
	N	:Natural		
	CO	:Copper		
	MC) ·Mocha		

Ordering example: LH1499A/LR1424W

File Located online www.liton.com/spec

