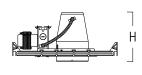
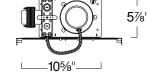
TYPE



Standard Housing w/ Adjustable Wall Wash Reflector

LH1499 SERIES - 4" LOW VOLTAGE RECESSED LIGHTING





Model No.	Housing Height "H"
LH1499A	5-1/2"
LH1499A-75	6-3/8"

J ø 4" ∟



FEATURE:





SPECIFICATION

Ceiling cut-out: 4 1/2"

Application: General purpose recessed downlight housing for low to medium height ceilings for residential and light commercial applications. A variety of trims, compatible styles and finishes are available to achieve the desired décor and illumination.

Housing: Pre-wired housing adjusts up to a $1\ 1/4''$ ceiling thickness. Integral thermal protector to guard against improper lamping and installation. Trim is secured with torsion wing springs.

Mounting: Housing suitable for new construction installations only, supplied with (2) 24" adjustable hanger bars with 90 degrees repositioning ability. Hanger bars equipped with nail-less install 3/4" serrated barbed studs and with captive nails, for faster and easier secure mounting in wood joists. Set-screws lock into position and prevent shifting after installation. Earthquake structural cable compatible for drop panel ceiling or any other mounting that requires direct support from structural ceilings.

Transformer: High quality insulated transformer installed adjacent to Junction Box, bottom and top accessible. Thermally protected rated for 90° C. Available in magnetic or "noise-free" electronic

Socket: 2-pin porcelain socket with aluminum heat sink plate. Lamp clips to trim to ensure proper and consistent positioning.

Junction Box :16 gauge pre-wired galvanized steel Junction Box, 32 cubic-inch for a maximum of (8) #12 AWG wires. Furnished with (7) 3/4" and (4) Romex knock-outs. Strain clamps to install or remove covers for easy access and ground wire. Equipped with safety standard fitting for flex-conduit.

Insulation Contact: Non-IC rated housing must be kept 3" from insulation.

Tel: 323.904.0200

Airflow: Airflight option is designed to restrict air flow from room into plenums in compliance to the WSEC - Washington State Energy Code, (Less than 2.0 CFM -Cubic Feet per Minute). Complies to Title24 air flow requirements (Air-tight).

Safety Labels: UL/CUL listed for through-branch wiring (8) No.12 AWG 90 $^{\circ}$ C and suitable for damp locations. NYC approved: Calendar #41937.

Label: UL Listed, cETL Listed

Application: Wall Wash trims provide excellent accent lighting and add contrast to any general lighting applications.

The advantage of utilizing wall wash trims, is the ability to deliver the desired accent lighting to bring attention to the object and not the light source.

Gasket: Supplied with gasket to prevent light leakage and unsightly heat streaks on ceiling surface.

Lens Inclusion: Clear glass protective safety lens included in packaging.

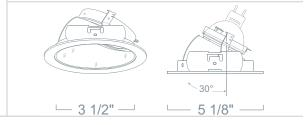
Mounting: Steel pressure springs mounted on trim to ensure positive retention inside housing.

Adjustability Lamp can be titled 45° degrees vertically.

Accessories: Takes up to (2) Media.

Label: UL Listed, cETL Listed

Limitation: Not for use w/Shallow Housings.



STANDARD HOUSING LH1499 12V Out 75W Max

RATING	WATTAGE	VOLTAGE
LH1499A :Airtight	E :50W Electronic	Blank :120V/12V
	Blank :50W Magnetic	- 27 :277V/12V
	- 75 :75W	

* Available with 120V/277V Magnetic Option, consult factory.

ADJUSTABLE WALL WASH REFLECTOR LR1471 12V 75W Max MR16

	121 /011 11141 111110
	FINISH
LR1471W	:White Reflector/ White Ring
LR1471B	:Black Reflector/ White Ring
LR1471C	:Clear Reflector/ White Ring
LR1471N	:All Natural
LR1471NW	:Natural Reflector/ White Ring
LR1471S	:Satin Haze Reflector/ White Ring

