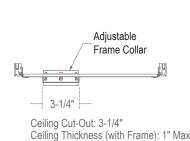
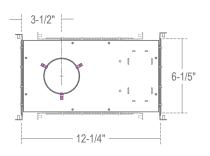
TYPE CATALOG#

LHLD25-FRM - 2.5" NEW CONSTRUCTION FRAME (ROUND)

2.5" MINI-ARC LED



Trim is secured with torsion wing springs.





SPECIFICATION

Application: Recessed downlight frame height ceilings. A variety of trims, compatible styles


and finishes are available to achieve the desired décor and illumination.

Housing: .05" baked enamel 1-piece drawn steel housing adjusts up to 1" ceiling thickness. Integral thermal protector to guard against improper lamping and installation.

Mounting: Housing suitable for new construction and remodel installations, supplied with (2) 24" adjustable hanger bars. Hanger bars equipped with nail-less install 3/4" serrated barbed studs and with captive nails, for faster and easier secure mounting in wood joists. Set-screws lock into position and prevent shifting after installation. Earthquake structural cable compatible for drop panel ceiling or any other mounting that requires direct support from structural ceilings.

COMPATIBILITY

LED



Note: Wattage limitations on compatible items must be met.

LRLD2524
2.5" RECESSED LED

1100LM/1500LM

SHALLOW PINHOLE

LRLD2519

2.5" RECESSED LED 600LM/980LM

ROUND PINHOLE

